

Designed based on feedback from the industry's leading builders and contractors

 Offering the industry's widest range of residential gas furnaces, form 15,000 BTU/h to 120,000 BTU/h, based on leading ECM motor technology

• Easy to install, easier to service

CHINOOK

Furnace oversizing leads to uneven room temperatures, temperature swings, noisy equipment, shortened life of equipment and most importantly, unhappy homeowners.

THE SOLUTION: Chinook right-sized furnaces.















CHINOOK



Features

- Efficiency up to 97.3 % AFUE
- Multiposition-Ready
- Convenient, easy access to all controls and components
- · Up to 300 feet of venting
- Propane conversion kits available
- Zero-clearance on sides
- Energy Star® certified
- Quiet operation
- Up to an altitude of 4500 ft without modification

A properly sized modulating furnace will run for longer periods of time, helping homeowners achieve:


- Even temperatures throughout the house
- Lower energy consumption
- · Longer equipment life
- · Quieter, healthier and more comfortable home



Low-NOx for a Cleaner Environment

All models comply with California 40 ng/J Low NOx emissions standard

Reliable appliance that offers a safe maintenance environment



Stainless steel extruded tube heat exchanger primary (SS 409) and secondary (AL 29-4C)

No sharp edges because of the double folding

Easy access to components for maintenance

Control board located in the top compartment

The ID blower is multiposition ready (single position independent from appliance orientation)

Transparent drain trap

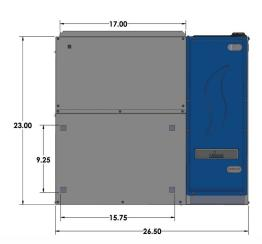
MAXIMUM EQUIVALENT STRAIGHT VENT LENGHT (FT.) FROM FURNACE TO OUTDOOR


	Vent length							
Unit size (BTU/hr)	MODULAT	TING UNIT	2 STAGE UNIT					
(210/)	2" dia.	3" dia.	2" dia.	3" dia.				
15,000	300	N/A	100	N/A				
30,000	180	N/A	100	N/A				
45,000	70	90	70	90				
60,000	70	90	70	90				
75,000	70	90	70	90				
105,000	15	80	15	80				
120,000	10	40	10	40				

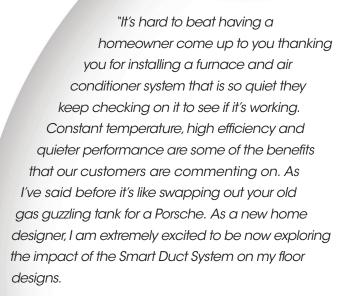
CHINOOK COMPACT

- The smallest central gas heating unit designed for multifamily units / garages / basement suites
- 10" wide x 23" tall
- Low airflow rate for optimal comfort and quieter operation
- Allows the Right-Sized System® in combination with our Alizé heatpump unit
- Up to 1T of cooling
- Modulating in heating mode: 6,000 to 15,000 BTU/h









Chinook

This is a revolution in improved HVAC performance offering full home comfort and energy efficiency to the homeowners."

Doug Tarry JrDoug Tarry Homes

ELECTRICAL DATA

INPUT		15K COMPACT	15K	30K	45K	60K	75K	105K	120K
MAXIMUM	MODULATING	8.6 / 10	12.6 / 15	12.6 / 15	12.6 / 15	15.6 / 20	15.6 / 20	19.0 / 20	19.0 / 20
CONSUMPTION (Amps / breaker size)	2-STAGE ECM	N/A	12.6 / 15	12.6 / 15	12.6 / 15	15.0 / 15	15.0 / 15	N/A	N/A
SUPPLY		115 Volts - 60 Hertz - 1 Phase							



This furnace requires an interface board and the communicating thermostat to interlock with ERV/HRV when not installed in combination with our Alizé heatpump.







* For more information, see www.dettson.com

*To identify approved products, please visit: www.energystar.gov

MODELS		CC15-M-V	C15-M-S	C15-M-V	C30-M-S	C30-M-V	C45-M-S	C45-M-V	C60-M-V	C75-M-V	C105-M-V	C120-M-V
INPUT (BTU/h)	HIGH	15,000	15,000	15,000	30,000	30,000	45,000	45,000	60,000	75,000	105,000	120,000
	LOW	6,000	6,000	6,000	12,000	12,000	18,000	18,000	24,000	30,000	42,000	48,000
ОИТРИТ	HIGH	14,445	14,595	14,595	28,860	28,860	43,515	43,515	58,080	72,000	101,430	116,400
(BTU/h)	LOW	5,780	5,840	5,840	11,545	11,545	17,405	17,405	23,230	28,800	40,570	46,560
EFFICIENCY (%)		96.3	97.3	97.3	96.2	96.2	96.7	96.7	96.8	96.0	96.6	97.0
TEMPERATURE R	RATURE RISE 20-55 °F (11-30 °C) 40-70°F (22-39°C)											
	HEATING HIGH	400	310	310	480	480	720	720	1,025	1,200	1,680	1,920
AIRFLOW	HEATING LOW	160	310	310	385	310	330	330	430	480	670	770
(CFM)	MAX*	580	1,200	1,200	1,200	1,200	1,200	1,200	1,600	1,600	2,000	2,000
	MAX**	400	1,000	800	1,200	800	1,200	800	1,200	1,200	N/A	N/A
MAX COOLING CAPACITY	TRADITIONAL DUCTS	1	3	3	3	3	3	3	4	4	5	5
(TONS)	SMART DUCTS	1	2.5	2	3	2	3	2	3	3	N/A	N/A
MOTOR HP		1/3	3/4	1/2	3/4	1/2	3/4	1/2	3/4	3/4	1	1
SHIP WEIGHT (LB	/ KG)	79 / 35.8	115 / 52.2	115 / 52.2	116 / 52.6	116 / 52.6	119 / 54.0	119 / 54.0	136 / 61.7	138 / 62.6	161 / 73.0	171 / 77.6

^{*}MAX CFM for ESP of 0.5" w.c. **MAX CFM for Smart Duct™




*2-STAGE VARIABLE SPEED MOTOR GAS FURNACE

MODELS		C15-2-V	C30-2-V	C45-2-V	C60-2-V	C75-2-V	
INPUT	HIGH	15,000	30,000	45,000	60,000	75,000	
(BTU/h)	LOW	10,500	21,000	31,500	42,000	52,500	
OUTPUT	HIGH	14,430	28,890	43,200	57,420	71,925	
(BTU/h)	LOW	10,100	20,225	30,240	40,195	50,350	
EFFICIENCY	EFFICIENCY % (AFUE)		96.3	96.0 95.7		95.9	
TEMPERATI	TEMPERATURE RISE		30-60°F (17-33°C)	40-70 °F (22-39 °C)			
	HEATING HIGH	335	595	735	1,000	1,230	
AIRFLOW (CFM)	AIRFLOW HEATING LOW		415	535	690	830	
MAX		1,000	1,000	1,000	1,400	1,400	
MAX COOLING CAPACITY (TONS)		2.5	2.5	2.5 3.5 3		3.5	
MOTOR HP		1/2	1/2	1/2 3/4		3/4	
SHIP WEIGHT (LB / KG)		119 / 54.0	119 / 54.0	119 / 54.0	136 / 61.7	138 / 62.6	

DIMENSIONS (INCHES)

INPUT (kBTU)	WIDTH (A)	SUPPLY PLENUM	FILTER SIZE
15 to 45	13.50	12.50 x 19.00	
60 to 75	15.75	14.75 x 19.00	20 x 16 25 x 16
105 to 120	21.00	20.00 x 19.00	





Specifications subject to change without notice



1-800-567-2733 info@dettson.ca

3400, Industrial Boulevard Sherbrooke, J1L 1V8, www.dettson.com Quebec, Canada