









# **PULAR**

**Ductless Single Zone Heat Pump** 

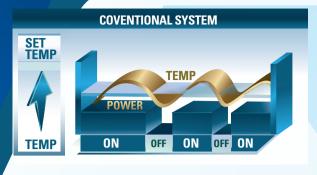


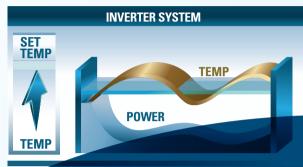
### FEATURES

- Cooling, heating, dehumidifying, fan and auto.
- > 9000, 12000, 18000, 24000 BTU/hr.
- **230/208V**, 60 Hz, 1-phase.
- High wall installation, dual side connection.
- Plastic housing, standard white.
- 7-speed cross-flow fan (auto, turbo, high, medium-high, medium, low and very low).
- Washable filters.
- Variable speed rotary compressor (INVERTER), with overload protection.
- ▶ Electronic expansion valve for precise control of refrigerant flow.

- Condenser fins covered with a hydrophilic coating for improved corrosion resistance.
- ➤ Large diameter quiet axial-flow fan for more efficient heat exchange.
- **▶** Smart pan heater to prevent ice formation.
- Minimum piping length of 10 ft. (3 m).
- Flared connections
- ➤ Wireless remote included.
- **▶** Wired wall controller available.
- **▶** Wi-Fi in option.
- ➤ Set temperature: 16 to 30 °C (61 to 86 °F).
- **▶** Temperature display format: °C or °F.







### Why go Inverter?

The key difference between an inverter and non-inverter air conditioner is that an inverter system can regulate the speed of its compressor and motor. Once the room is cool, inverter technology reduces the speed of the motor and refrigerant used to cool the area, thus saving on energy.

In comparison, non-inverter motors only runs at full speed. The motor runs at full speed and turns off once room temperature drops to the desired level. This repeated on-off process can produce unnecessary noise and consume more energy.

# Saves up to 30% on your utility bill

Since mini-splits require no ducting, they forego those energy losses typically associated with conventional central systems. Ducts not properly sealed or unconditioned spaces such as attics, crawlspaces, or poorly insulated rooms can account for more than 30% of loss energy consumption, leading to a more expensive utility bill.



# 100 dB 90 dB 80 dB Very Loud 70 dB Loud 60 dB Moderate to funct 50 dB Frint 40 dB 20 dB 10 dB 0 dB


## A Quiet Option

With inverter technology, the indoor unit will continuously run at adjusted speeds, eliminating the loud start-up conventional air conditioning system require.

This comfort will allow a flexible installation in areas that will not interrupt day-to-day activities with unnecessary noise pollution.

### **Condenser Features**

- Ultra heating capable of operating in outside temperature of -30°C (-22 °F)
- Ultra high efficiency up to 25 SEER2 cooling and 10.5 HSPF2 heating
- Advanced inverter compressor provides faster response to reaching comfort temperatures
- Low voltage startup helps operate system from 187V to 253, adapting to unstable power suppliers
- Saving energy by using Intelligent Defrost. Helps monitor the frost build up on coil surface
- Self-Diagnostic built-in computer which uses real-time diagnostics which helps prolong the unit's life and alerts users with simple error codes the system may be having.





### Wall Mount Features

- 4-Way airflow allows for Vertical and Horizontal auto swing
- Ultra-Quiet indoor operations with inverter technology
- Wide angle air guides enable a full 180° swing up and down for superior air distribution
- High efficiency grooved copper tubes

### Control Features

- Multi-functional wireless remote control with large LCD display
- "I FEEL" mode can sense the room temperature from the remote control, adjusting to your locations comfort
- **Optional Wifi Access to control your** system away from your system's location. Compatible with Amazon Alexa and Google Home.
- Sleep Mode allows the unit to automatically adjust room's temperature at low sound levels
- Available displays in °F or °C









- *■***Ultra Heat Technology**
- **▶**Two-Stage Variable Speed
- **►** Compressor Quiet Operation
- **►** Low Voltage Startup
- **►**Multiple fan speed
- **►**Adjustable LED display
- **▶** Precise Airflow Control
- **►**Eco-Friendly R410a Refrigerant







OUTDOOR UNIT

Product #1	Indoor Unit (Muse head model) Outdoor Unit		GWH09AFCXD-D3DNA1A/I GWH09AGCXD-D3DNA1A/O	GWH12AFCXD-D3DNA1A/I GWH12AGCXD-D3DNA1A/O	GWH18AFDXF-D3DNA1A/I GWH18QDXF-D3DNB2A/O	GWH24AFEXH-D3DNA1A/ GWH24AGEXH-D3DNA1A/
Technical Per	formance					
Voltage		Volts	230/208	230/208	230/208	230/208
	Nominal	W (BTU/hr)	2667 (9100)	3517 (12000)	5275 (18000)	6450 (22000)
Cooling capacity	Min. – max.	W (BTU/hr)	450 - 3150	900 - 4132	1500 - 6200	2600 - 8200
		` ′	(1535 - 10748)	(3070 - 14100)	(5118 - 21154)	(8870 - 28000)
Heating capacity	Nominal	W (BTU/hr)	3077 (10500) 1000 - 4300	3517 (12000) 900 - 4543	5275 (18000) 1500 - 6200	7040 (24000) 2100 - 9000
	Min. – max.	W (BTU/hr)	(3412 - 14671)	(3071 - 15500)	(5118 - 21154)	(7200 - 30708)
Used cooling power input	Nominal	W	619	961	1384	1679
	Min. – max.	W	130 - 1013	220 - 1400	130 - 2300	290 - 2600
Used heating power input	Nominal	W	848	923	1384	1870
	Min. – max.	W	228 -1343	220 - 1500	250 - 2350	470 - 3100
Used rated input		W	1343	1500	2350	3100
Rated current		А	4.73	6.30	11.50	15.30
MCA		А	10	10	14	16
Max. over-current protection (MOCP)		А	15	15	20	25
SEER2 (SEER)		-	25.5 (25.5)	24 (24)	23.5 (23)	24.5 (24)
HSPF2 (HSPF)		-	10.2 (12)	9 (11)	9 (11)	9.5 (11)
EER		W/W	4.31	3.66	3.81	3.85
СОР		W/W	3.90	3.81	3.81	3.79
AHRI number		-	209248930	209248922	214075152	207690460
ENERGY STAR		-	✓	✓	✓	✓
ndoor Unit						
Dehumidification		pt/hr (l/hr)	1.69 (0.80)	2.96 (1.4)	3.80 (1.8)	5 (2.40)
Air flow volume		cfm	353 / 323 / 294 / 264 /	400 / 364 / 329 / 288 /	589 / 500 / 441 / 412 /	736 / 588 / 530 / 471 /
All now volume		Citi	235 / 176 / 158 50 / 47 / 45 / 42 /	264 / 247 / 229 53 / 48 / 46 / 44 /	383 / 353 / 324 59 / 53 / 51 / 50 /	441 / 412 / 383 62 / 54 / 52 / 49 /
Sound level		dB (A)	39 / 36 / 35	42 / 40 / 37	47 / 43 / 39	48 / 46 / 44
Fan motor power output		W	15	15	45	60
Fan motor RLA		А	0.22	0.20	0.35	0.30
Deflector stepper motor power output		W	1.5	1.5	1.5	1.5
Net weight		lb (kg)	21 (9.5)	21 (9.5)	29 (13.5)	35 (16)
Outdoor Unit						
Air flow volume		m³/hr	2200	2200	3600	4500
Sound level		dB (A)	52	52	59	62
Compressor power input		W	800	784	1196	1350
Compressor LRA		А	-	-	-	-
Compressor RLA		А	6.50	6.80	9.25	11
Fan motor power output		W	30	30	60	90
Fan motor RLA		А	0.4	0.4	0.9	0.6
Refrigerant volume (R410A)		oz (g)	35.28 (1000)	42.33 (1200)	54.70 (1550)	60 (1700)
Net weight		lb (kg)	70.5 (32)	70.5 (32)	98 (44.5)	108 (49)
Operating Co	oling	°C (°F)	,		(-20 to 122)	
ambient temperature Heating		°C (°F)	-30 to 30 (-22 to 86)			
emperature		- ( - )				
Connection Piping/Refrigerant Pre-charge length		ft (m)	25 (7.5)	25 (7.5)	25 (7.5)	25 (7.5)
Additional refrigerant charge		ft. (m)				` '
		oz/ft. (g/m)	0.2 (20)	0.2 (20)	0.5 (50)	0.5 (50)
Liquid pipe outer diameter		in.	1/4	1/4	1/4	1/4
Gas pipe outer diameter		in.	3/8	1/2	5/8	5/8
Maximum height difference		ft. (m)	40 (12.19)	40 (12.19)	66 (20)	82 (25)
Maximum total length		ft. (m)	66 (20)	66 (20)	82 (25)	131 (40)

<sup>&</sup>lt;sup>1</sup> 1 indoor unit and 1 outdoor unit. Note that each unit is individually packaged.

Gree products are subject to continuous improvements. Dettson reserves the right to modify product design, specifications and information without notice and without incurring obligations.

